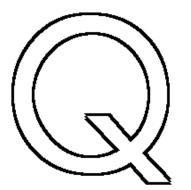
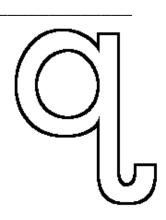
## Name\_


Date\_



## Quiet Queen – Q

Name of Letter "q" Tracing letter "q" Activity New Skills – "closest" and "farthest" Top row – middle row – bottom row





## **Teacher Directions**

Teach the skills – closest – farthest – top row – middle row – bottom row. Read directions below aloud to students.

- Pick up the green crayon In the top row Color the "q" farthest away from her crown.
- Pick up the red crayon In the bottom row -Color the "q" farthest away from the quilt.
- Pick up the blue crayon In the middle row -Color the "q" farthest from the Queen's ring.
- 4. Pick up the yellow crayon Color the "q" closest to the Queen's ring.
- 5. Pick up the orange crayon Color the "q" Closest to the Queen's crown.
- Pick up the brown crayon Color the "q" Closest to Grandma's quilt.

PHONEMIC AWARENESS – Beginning Sound of Letter "Q"

